

NEW AGE MOTORHOMES

LUXURY DESIGN – 100% AUSTRALIAN MADE – POWERED UP!



NAM8 IVECO SPECIFICATIONS

ENGINE:

180EVID F1C Euro 6 Heavy Duty engine with variable geometry turbine (VGT)

Maximum Output 132 kW (180 HP) @ 3500 rpm

Maximum Torque 430 Nm (317 ft-lbs) @ 1500 rpm

Emissions Technology Exhaust Gas Recirculation andSelective Catalytic Reduction

Total Displacement F1C: 3.0 litre

Exhaust Muffler horizontally positioned on theright side and tailpipe located mid-way down right side of vehicle

TRANSMISSION:

8-speed ZF Torque Converter Automatic (Hi-Matic 8HP70L)

 Type:
 8HP70L. 1st 4.696, 2nd 3.130, 3rd 2.104, 4th 1.667, 5th 1.285, 6th 1, 7th 0.839 -O.D.

 8th 0.667 - D.O.D, rev. 3.297

STEERING:

TypeHydraulic power steeringDiameter380 mm diameter steering wheel with telescopic adjustment

FRONT AXLE & SUSPENSION:

Capacity2100 kgSuspension TypeIndependent with adjustable steel torsion bar

REAR AXLE & SUSPENSION:

Capacity34Rear axle ratio3.9

3400 kg 3.91: 1

SAFETY:

 ESP9 - includes ABS (Antilock Braking System), EBD (ElectronicBrake force Distribution), ASR (Anti Slip Regulator), MSR (Motor Drag torque control) Hill Holder (Assisted uphill departure), HBA(Hydraulic Brake Assist), LAC (Load Adaptive Control), TSM (Trailer sway mitigation), RMI (Roll Movement Intervention), ROM (RollOver Mitigation) & Crosswind assist.

• Four SRS airbags

Advanced Emergency Braking System (AEBS)



High Powered System



2 x Single Bed Option



900mm x 750mm Shower



Sleeps 2 People



Cassette Toilet



2 x Seating Options

The IVECO Daily is the perfect match for your new motorhome – equipped with all the features and benefits that will reliably take you around the country and make your time on the road enjoyable and stress-free.





Disc brakes / 290 mm Electronic Full ABS disc brakes with floating calipers with auto wear adjustment. Hydraulically operated with vacuum servo assistance. Interdependent dual circuit configuration. Low Brake fluid level indicator - front & rear pad wear sensors. Asbestos free pads.

FUEL SYSTEM:

- 100 litres with fuel cap location on passenger side
- 20 litre Adblue

IVECO ELECTRICAL SYSTEM:

Type	12V
Battery	12V–110 Ah (Smart-charging)
Smart Alternator	12V-220 A
Trailer Wiring	Wiring to rear of chassis

CHASSIS

Type C Section steel longitudinal side members and tubular cross members

WHEELS & TYRES

Wheels	Steel 5J x R16. Spare wheel included -
Tyre Size	positioned under chassis. Dual rear wheels 195/75 R16

LIGHTS

- Daytime running lights
- Fog lights

DASHBOARD

- 3.5" TFT display and silver dial rings
- TFT Display Panel includes: digital speedometer, ADAS (Advanced Driver-Assistance Systems) dashboard, ADAS quick menu, oil, battery and service information. Navigation and phone multimedia with Apple CarPlay and Android Auto, fuel economy, trip computer, vehicle settings, display settings and diagnostics.
- Instrument light dimmer switch
- Dash-mounted gear lever
- 3 storage areas on top of dash
- MP3 player, USB and AUX connectivity, Bluetooth with steering wheel controls











Comfort and Convenience

There's a new, high resolution colour TFT instrument cluster that's easier to read and features seven dedicated screen menus and over 100 points of information.



Steering wheel mounted control

In addition to the standard equipment you'd expect in a Daily including electric windows, heated and electrically adjustable mirrors, keyles s entry/central locking, engine immobiliser and airconditioning.



Hi-Connect multimedia and navigation system

With both Apple CarPlay and Android Auto, plus GPS by Tom Tom, Bluetooth and other functionality. Many of the system's functions can be accessed via controls mounted on the newly-designed steering wheel, which has a new, asymmetric shape for improved ergonomics.



Electronic parking brake

The new park brake also engages automatically at key-off and disengages once the driver's seat belt is on, the key is on and 'drive' selected (neutral for manual models).

NAM8 LAYOUTS

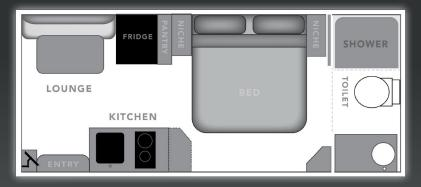
New Age Motorhomes: Travel Your Way!

The NAM8 Range is designed with versatility in mind, offering **three fantastic layouts** to suit your travel style. Whether you prefer spreading out on a queen bed or having the option of your own bed, there's a layout tailored just for you!

And that's not all-choose from **two seating options** to fit your needs:

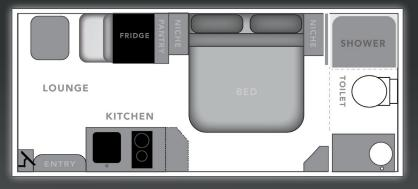
- Face forward and make the most of the captain's chair as your second seat.

- Or opt for the bench seat, which fits two people comfortably, allowing the captain's chair to be used as a third seat.



NAM8 Bench Seat

Straight lounge with adjustable telescopic table leg. With Queen size bed.



NAM8 Cafe Seating

Forward facing Cafe seating with adjustable telescopic table leg. With Queen size bed.



NAM8 Single Beds

Forward facing Cafe seating with adjustable telescopic table leg. With 2 x Single beds.

NAM8 SPECIFICATIONS

IMPORTANT FEATURES

- 7.9 metres long x 2.4 metres wide x 3.2 metres high
- 4495kg GVM (optional 5200kg)
- Standard car licence
- Seats and sleeps 2 adults

SECURITY

- Central locking with remote control
- Steering lock
- Engine immobiliser

CABIN FEATURES

- Driver, passenger and curtain airbags with seat belt pretensioners
- Adaptive cruise control
- Electric windows
- Exterior mirrors with integrated wide angle and direction indicators, heated and electronically adjustable
- Overhead console with storage shelf
- Large dual storage pockets in doors
- Document storage compartment
- 2 cup and 2 x bottle holders
- Air conditioning
- Electronic parking brake
- 2 spotlights
- 4 Cabin speakers. 2 x Door & 2 x A Pillar

BATTERY MANAGEMENT SYSTEM

- 4 kW EcoFlow System. Expandable to 15kW 2 x 2kW Lithium Batteries
- 333 amp/hr Battery System
- 3,600W inverter (surge 6,000 W)
- 3,000W AC Charge
- 1,000W DC/DC Charge
- Up to 3 x 1,600W Solar Charge Input
- 3 x Solar panels= 600W input
- EcoFlow digital interface with battery monitoring & digital switching
- Mobile App download

STRUCTURAL & SAFETY

- Dometic CARAD compression style entry door with security mesh screen
- Smoke detectors, fire extinguisher
- One-piece floor panel superior insulation, noise reduction & durability
- Lightweight high strength waterproof materials used throughout
- Durable one-piece fibreglass domed roof with added
 thermal reflective coating
- Sandwich panels, thermally insulated composite, extruded polystyrene core and impact resistant

KITCHEN

- Induction cooker 2 hot plates. Mini Grill optional
- 25 litre microwave oven
- Water filter with inline carbon filtration unit
- Flush mounted rangehood, externally vented
- 2 x Rain sensor hatch
- Tropical rated 224L upright compressor fridge
- Large deep drawers and extensive overhead storage
- Granite black sink
- Waterfall benchtop
- LED lighting

BEDROOM

- Queen bed with Bolster, pillow top mattress. 2 x Single Bed optional layout
- 3 x Sirocco fans, windows and USB outlets
- LED reading lights
- Large storage under the bed

EXTERIOR CONVENIENCE AND STORAGE

- Electric awning
- LED courtesy lighting
- Large sealed under floor storage
- Easy access storage to the underside of the island bed
- Electric step
- Lifestyle outside fold down table 15kg load capacity
- 240V power outlet and gas bayonet
- Outdoor Entertainment Hatch.
 <u>2 x 12V / 240 V 2 x USB & TV Bracket</u>
- 3 x Awning lights. 2 Driver Side. White & Amber
- Wireless camera
- 2 x 4kg gas bottle (located in external compartments)

ENSUITE AND WATER SYSTEMS

- Large 900mm x 750mm shower
- Large vanity cupboard, mirrors, and vanity LED lighting
- Multidirectional powered ceiling fan hatch
- Modern Cassette toilet
- Gas instant hot water
- 200 litres of fresh water and 75 litres of grey water
- Top load 3.2kg washing machine

ENTERTAINMENT

- 2 x 24" smart TVs
- Fusion Marine Entertainment System with Built-In Wifi
- 6 Speakers. 2 external and 4 internal. Fusion speakers
- Remote controlled light system with touch switch
- Bulk head lighting system
- TV antenna

LOUNGE AND DINING

- Cafe Seating optional. Includes external access under seat storage
- Large drawer under the lounge
- Large drop down dinning table

COMFORT

- Reverse cycle roof top air conditioner
- Multi-locking system with friction hinges for secure closure
- Genuine 100% leather seating
- Gerflor premium vinyl flooring with sound insulating felt back

Due to logistics and product availability, items and technical specs in this brochure can be changed without notice, please check with your local Dealership for the most up to date information. Edition -December 2024



ECOFLOШ Off-Grid High Power System

Fast & Multiple Charging:

Multiple charging methods for up to 15kWh of stored energy. Get up to 4800W of solar input, use your alternator or wind turbine, plug in mains power, or even use an EcoFlow Smart Generator to replenish power anytime, anywhere.

- Intuitive Control Interface Console and App
- 3600W Inverter
- AC Main Output: 3600W
- Total Input Power: Max 6000W
- Up to 4800W Solar Input
- Smart Generator Compatible
- 48V System

Integration & Compact


The Power Hub combines two MPPT solar charge controllers, one battery charger with MPPT, one DC-DC step-down converter, and an inverter-charger. That's far less components and wiring required.

- All In One
- Minimal Design
- Easy OperationSimple Connection
- Powerful as Mains Power
- Clean Cable Management









EcoFlow 2kWh LFP Batteries



EcoFlow Digital Display

NAM8 FEATURES

Exceptional External and Internal Storage: Space Made Simple!

The NAM8 offers incredible storage solutions to keep everything organized! The huge under-bed compartment is accessible from both inside and outside, giving you ultimate flexibility. Add to that two large additional external storage hatches, and you'll never run out of room for your gear. Conveniently located dedicated compartments for the batteries, power system, and gas bottles ensure everything is within easy reach. Practical, spacious, and designed with you in mind!



Luxury Meets Style: The Stunning Aesthetics of the NAM8

The NAM8 is a masterpiece of design, blending luxurious European influences with modern elegance. Every detail has been carefully crafted, from the sleek overhead angles and curved ceiling accents to the soft glow of strip lighting. Enjoy the sophistication of 100% leather upholstery and striking black fittings, all included as standard. Outside, eye-catching designer decals ensure this motorhome turns heads wherever it goes. The NAM8 isn't just functional—it's a statement in luxury and style!





Maximised Comfort and Space:

The New Age NAM8 boasts an exceptionally thoughtful layout, designed to maximize every inch of space. With its central toilet, it creates room for a spacious shower, a convenient top-loading washing machine, and an impressive amount of storage. It's a clever, stylish design that elevates both comfort and practicality!



A Kitchen Designed to Impress: Space, Style, and Functionality

The NAM8 kitchen is a masterclass in ergonomic and clean design, making every element effortlessly functional. It features a sleek 2-burner induction cooktop, a practical pop-up bench extension, a spacious fridge, and two slideout pantry racks. A deep sink and microwave add to its convenience, while the water filter tap and ample storage ensure a clutter-free space. This kitchen is thoughtfully crafted for efficiency and modern living.



WANT TO KNOW MORE?

Head To:

WWW.NEWAGECARAVANS.COM.AU

To find a dealership near you!

Follow us on socials to stay up to date.

LUXURY DESIGN – 100% AUSTRALIAN MADE – POWERED UP!