

ΜΔΝΤΔ RΔΥ

EXPEDITION



New Age Caravans

MY24 Manta Ray Expedition.

'Designed for the road ahead' just went to a new level, with New Age Caravans today launching the Expedition option in the MY24 Manta Ray range.

The Expedition range is designed for off-road durability meticulously crafted to offer increased strength and ground clearance for extended trips away from the bitumen.

While the MY24 Manta Ray Adventurer range already includes a huge list of off-grid features, such as the XT suspension, two 100ah AGM batteries, 200w solar panel, recessed cooktop, the Expedition range takes it to a new level.

The Expedition upgrades include an updated, expanded warranty, underbody protection, filament sprayed wheel arches, an upgrade to lithium batteries as well as an additional 200w solar panel, bolted furniture, a composite floor, new flat profile windows and an updated decal kit.

MY24 EXPEDITION (EXP) RANGE

MY24 16ft Manta Ray Ensuite Series 3 EXP MY24 18ft Manta Ray Ensuite Series 3 EXP MY24 19ft Manta Ray Ensuite Series 3 EXP

For more information visit -https://www.newagecaravans.com.au



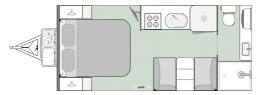
Manta Ray Ensuite Expedition





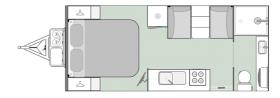
16ft ensuite

Tare: 2150kg T/ball: 150kg Height: 3050mm Width: 2500mm Length: 7085mm



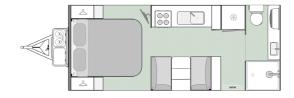
18ft ensuite

Tare: 2450kg T/ball: 160kg Height: 3050mm Width: 2500mm Length: 7710mm



19ft ensuite

Tare: 2550kg T/ball: 160kg Height: 3050mm Width: 2500mm Length: 7985mm



Features

Stone guard

XT suspension

2 x 100ah Lithium batteries

2 x 200w solar panels

Toolbox on A-frame

Jerry can holders

Underbody protection

Filament sprayed wheel arches

Bolted furniture

Composite floor

Flat profile windows

DO35 hitch

16" wheels

Reverse camera

Enhanced Warranty







3 year bumper to hitch warranty W

Walkinshaw engineered

Australian Made